

Interim report January – September 2013

Agenda



- Net Entertainment in brief
- Third quarter highlights
- Financial update
- Product update
- Market update
- Outlook
- Q&A



Net Entertainment in brief



Global B2B Development Company

Online Casino Software

Great growth possibilities







Innovation & technology



BETTER GAMES

Workforce of 430

Listed on Nasdaq OMX Stockholm Market Cap > €500m



Game portfolio



Slots



Roulette





Q3 Highlights and Key Data vs Q3/12

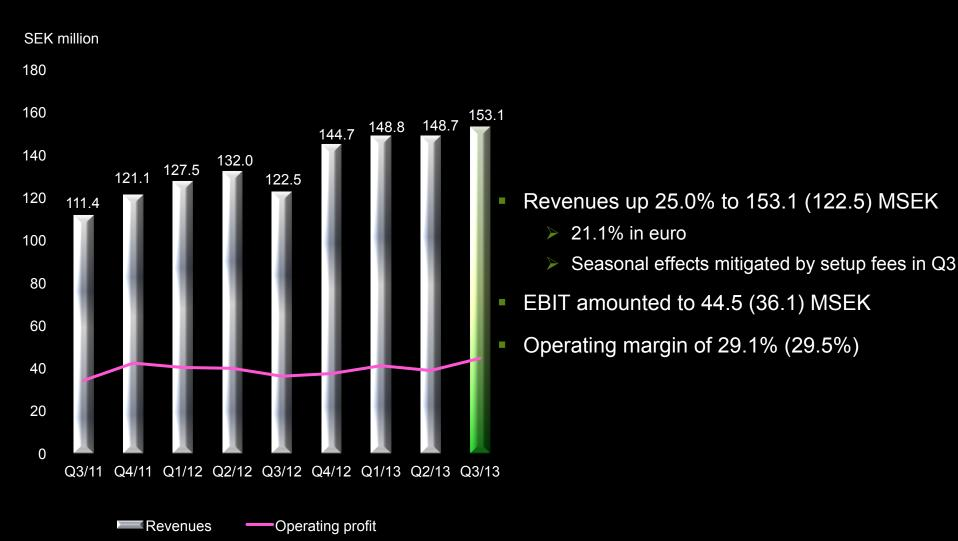


NETENT

Financials

10 10

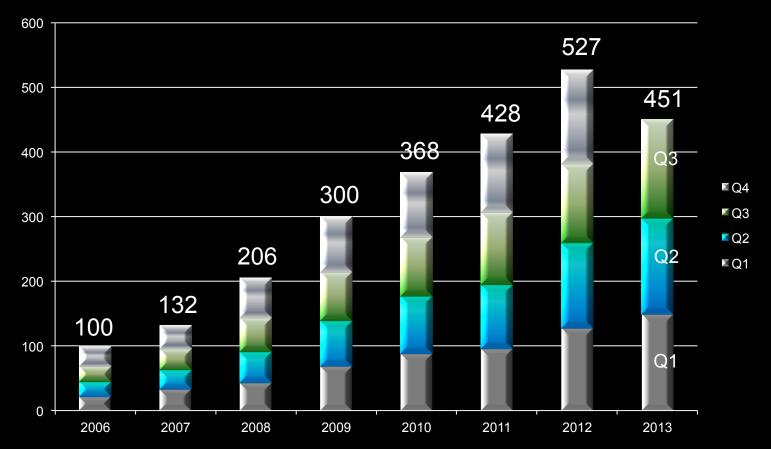
Revenues \otimes operating profit by quarter



Revenues by year & quarter



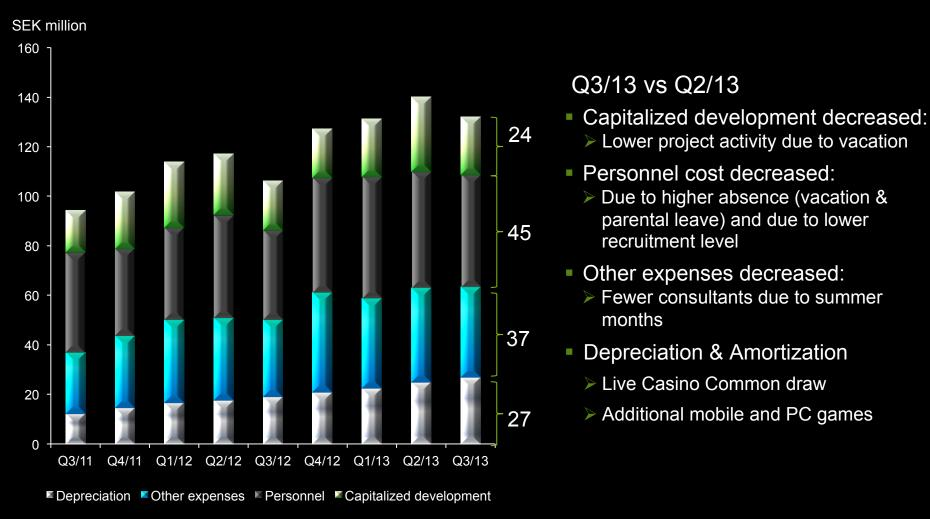
MSEK



BETTER GAMES

Cost Base By Quarter

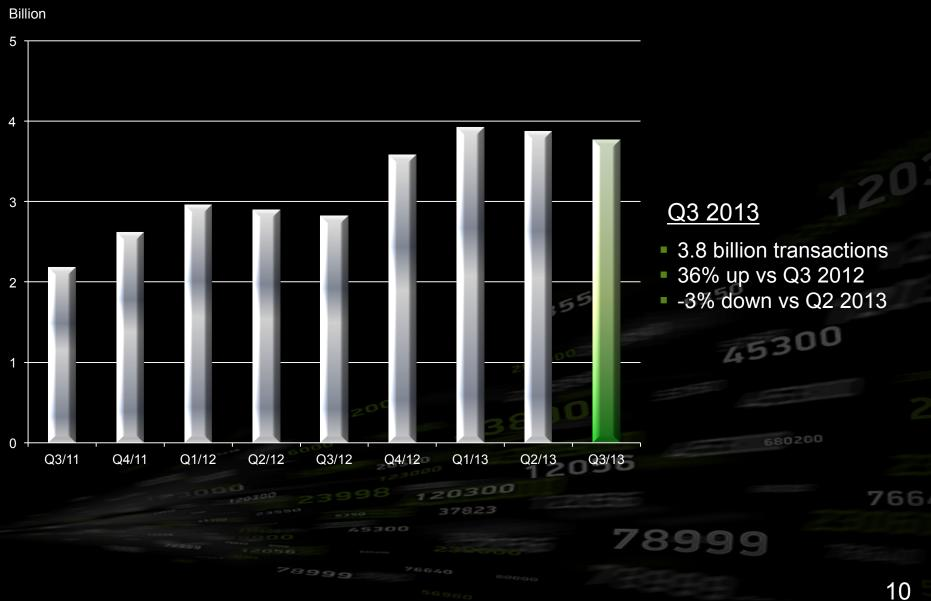






Product Update

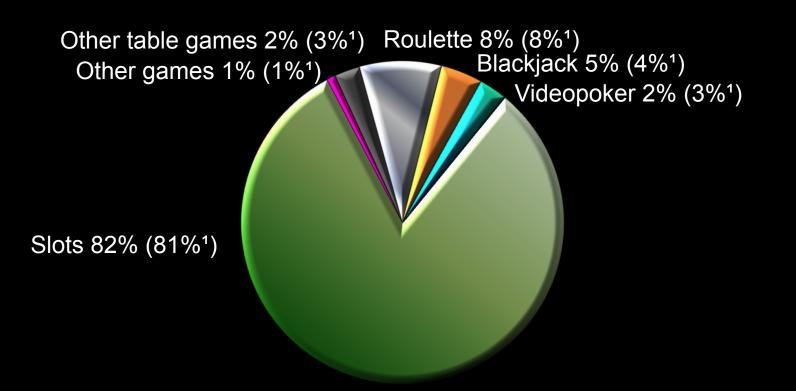
Game transactions by quarter



NETENT

GGY game split Q3 2013





BETTER GAMES

¹Q2 2013

Selection of game releases in Q3











Live Casino and UK update



- 22 contracts signed for Live Casino of which 9 are live
- Traditional blackjack will be launched in Q4
- Expected good revenues when product is at full capacity
- Majority of UK operators signed Positive discussions ongoing with remaining Tier-1 operators

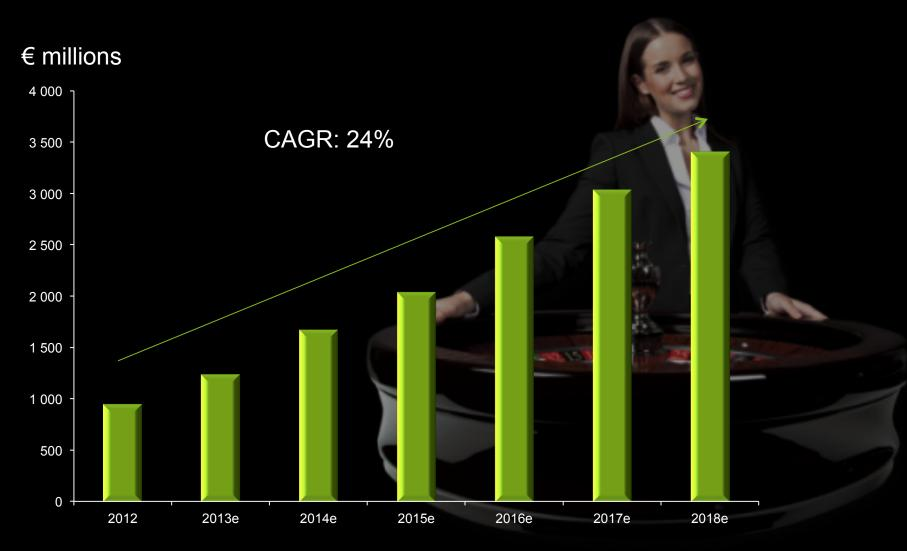




Market update

Live Casino global development






BETTER GAMES



Future Outlook



Future Outlook



11 new customers yet to launch at quarter end

Including

- Gradual ramp-up for revenue increase for Live Casino and new UK operators
- Expected setup fees in Q4 were incurred in Q3
- Temporary lower resource cost in Q3 due to seasonality
- Agreement signed with GTECH Possibility to participate in tender processes for delivery to WLA-operators
- Increased focus on mobile games in coming quarters



Q&A



NETENT